
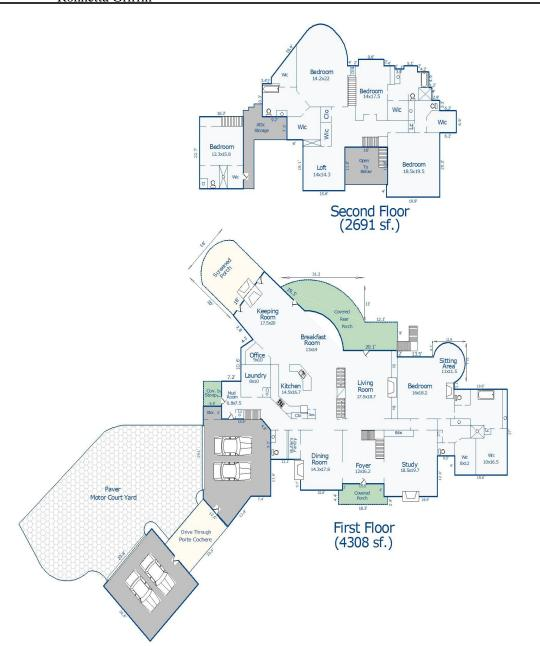
File No. R2403016





Above Grade Sf. (6999 sf.) Basement Sf. (3403 sf.)

Total GLA: (10,402 sf.)

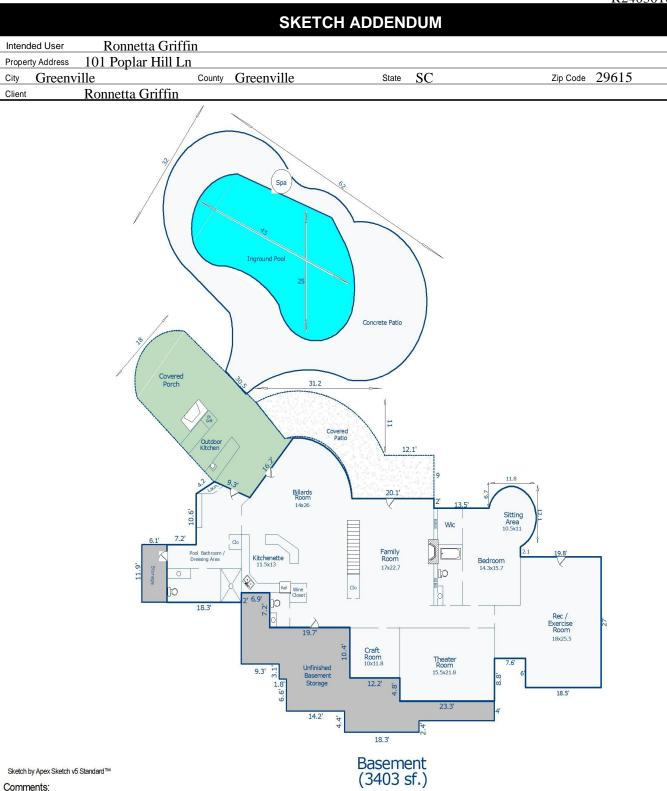
Sketch by Apex Sketch v5 Standard $^{\text{TM}}$

Comments:

AREA CALCULATIONS SUMMARY				
Code	Description	Net Size	Net Totals	
GLA1	First Floor	4308.06	4308.06	
GLA2	Second Floor	2321.22		
	Second Floor	370.01	2691.23	
GAR	Two Car Garage	719.07	4040.04	
	Two Car Garage	624.84	1343.91	
P/P	Screened Porch	334.85		
	Part.Covered Porch	108.72		
	Covered Rear Porch	434.63 53.72	931.92	
OTH	Cov. Side Stoop Porte Cochere	257.04	931.92	
OTH	Open To Below	188.80	445.84	
Ne	t LIVABLE Area	(rounded)	6999	

LIVING AREA BREAKDOWN						
Breakdown			Subtotals			
First Floor						
	7.7 62.1	X	51.0 1.1	392.70 68.31		
		X	15.6	31.20		
		x				
	4.0	X	19.9	79.60		
		x	19.6	117.60		
	2.1	X	86.7	182.07		
		X	106.5	1001.10		
	3.4	x	88.2	299.88		
		X	8.2	723.24		
0.5 x	3.3	X	13.4	34.68		
0.5 x	3.4	x	3.4	5.78		
	2.0	x	58.3	116.60		
0.5 x	4.0	X	7.7	15.40		
0.5 x	1.2	x	1.0	0.58		
	79.5	x	7.6	604.20		
0.5 x	15.1	X	12.4	93.15		
0.5 x	1.6	x	1.4	1.16		
0.5 x	8.7	x	7.6	33.11		
0.5 x	2.9	x	2.5	3.60		
	37.0	x	1.0	37.05		
0.5 x	12.4	x	10.4	64.20		
	25.4	x	1.4	36.09		
3				3057.99		
55 Items			(rounded)	6999		

File No. R2403016



AREA CALCULATIONS	SUMMARY	
Description	Net Size	Net Totals
Finished Basement Covered Rear Porch	3403.01 433.75	3403.01
Cov. Rear Porch Unfinished Basement	692.08 653.23	1125.83
Unfinished Basement	72.59	725.82
	Description Finished Basement Covered Rear Porch Cov. Rear Porch Unfinished Basement	Finished Basement 3403.01 Covered Rear Porch 433.75 Cov. Rear Porch 692.08 Unfinished Basement 653.23

Comments:

AREA BREAKDOW Breakdown	AREA BREAKDOWN Breakdown Subtotals		