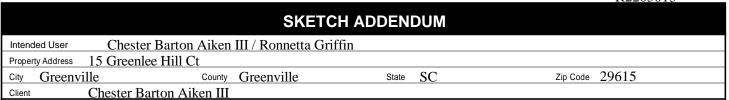
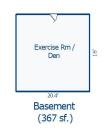
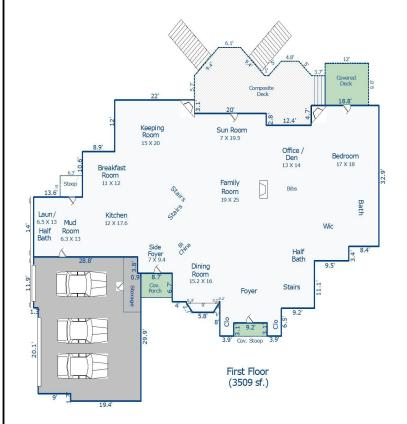
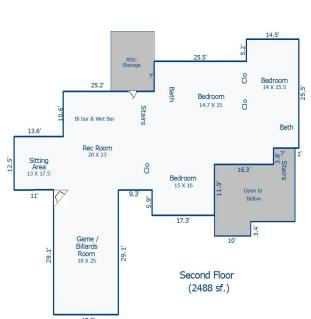
File No. R2205013









Sketch by Apex Sketch v5 Standard™

Comments:

	ADEA CALCULATI			
	AREA CALCULATIONS SUMMARY			
Code	Description	Net Size	Net Totals	
GLA1	First Floor	3508.73	3508.73	
GLA2	Second Floor	2487.84	2487.84	
BSMT	Basement	367.20	367.20	
GAR	Three Car Garage	953.83	953.83	
P/P	Covered Deck	117.60		
	Composite Deck	459.10		
	Covered Stoop	28.52		
	Covered Porch	49.59		
	Stoop	31.50	686.31	
OTH	Open To Below	355.62	355.62	
Ne	t LIVABLE Area	(rounded)	5997	

LIVING AREA BREAKDOWN					
Breakdown			Subtotals		
First Floor					
11.5	x	95.7	1100.55		
0.9	X	58.5	52.65		
2.5	x	87.3	218.25		
4.7	X	18.8	88.36		
2.8	x	42.0	117.60		
6.1	X	73.2	446.52		
10.6	x	82.1	870.26		
6.7	x	39.4	263.98		
2.9	x	49.0	142.10		
3.1	x	22.0	68.20		
0.3	x	9.0	2.70		
1.5	x	26.2	39.30		
0.5 x 1.6	x	2.2	1.76		
3.1	x	3.9	12.09		
3.1	x	3.9	12.09		
3.4	x	17.0	57.80		
5.8	x	2.2	12.76		
0.5 x 2.2	x	1.6	1.76		
Second Floor					
55.5	х	6.0	330.41		
71.8	х	3.8	272.84		
0.0	x	44.5	2.08		
7			1882.51		
28 Items		(rounded)	5997		